POPULATION STUDIES ON THE FISHES OF THE GENUS CHIROCENTRUS CUVIER*

G. LUTHER** AND S. K. DHARMA RAJA

Central Marine Fisheries Research Institute, Cochin 682031

ARSTRACT

Four important morphometric characters namely, head length, predorsal distance, depth of body and pectoral fin length have been analysed in respect of the two species of *Chirocentrus* namely, *C. nudus* and *C. dorab* from the Palk Bay and the Gulf of Mannar around the Rameswaram Island. The method of regression was used and comparisons were made using the analysis of covariance to find out the significant difference in the regressions between the sexes and localities. The significance of the difference was tested at 1% level of probability. The results indicate that in the case of *C. nudus* the pectoral fin is longer in male than in female and that each species of *Chirocentrus* occurring in the two localities could belong to the same population.

Introduction

DISTRIBUTION of fish with mature gonads was found to be not homogeneous between the two adjacent localities namely, the Palk Bay and the Gulf of Mannar around the Rameswaram Island (Lat. 9°17' N; Long. 79° 17' E) in respect of both the species of Chirocentrus namely, C. dorab (Forskal) and C. nudus Swainson. More fish in advanced stages of maturity was found in the Gulf of Mannar than in the Palk Bay (Luther, 1975). For the commercially exploited species of fishes it is important to know whether their catch from different localities come from a single population or different populations. If the catch from different localities belongs to the same population, the corresponding fishing intensity at one place will have its effect in due course at other centres too. Knowledge of the different populations of a species is also important in understanding its biology and life history. In view of these factors, an attempt has been made to ascertain whether or not fish of each of the two species of *Chirocentrus* that occur in the fisheries of the two localities belong to the

Grateful thanks are due to Dr. S. Jones former Director of CMFRI for supervision of this work. The authors are thankful to Dr. E. G. Silas, Director, CMFR Institute for encouragement and to Shri K. V. Narayana, Rao and Shri. T. Jacob for critically going through the manuscript and suggesting improvements.

MATERIAL AND METHODS

Material for this study was collected during the intense spawning period, March - June of 1969 for both the species, namely, C. nudus and C. dorab from the Palk Bay and the Gulf of Mannar around the Rameswaram Island under the limited proposition that the adult fish belonging to a particular stock would return to the same fixed spawning ground year after year (Cushing, 1968). Measurements were taken on fresh fish in the field. For the present study four morphometric characters were selected. They are defined as follows:

Head length : Distance from the tip of snout to end of operculum.

same population. Four important morphometric characters were examined for this purpose and the results are presented in this account.

^{*} Formed a part of Ph. D. Thesis, Andhra University, Waltair.

^{**} Present address: Waltair Research Centre of CMFRI, Waltair.

Predorsal

: of dorsal fin. distance

Depth of body: Depth at base of pelvic fin.

Pectoral fin length

Maximum length of the fin

: from base to tip.

Standard length measured from tip of snout to mid base of caudal fin was taken as an independent character and other measurements as dependent ones. Males and females from the two localities were treated separately. Thus the four regressions obtained for each character (designated as Y) on standard length (X) were are as follows:

Distance from snout to origin compared by the method of analysis of covariance to find out if significant differences existed in the regressions between sexes and localities at 1% probability level.

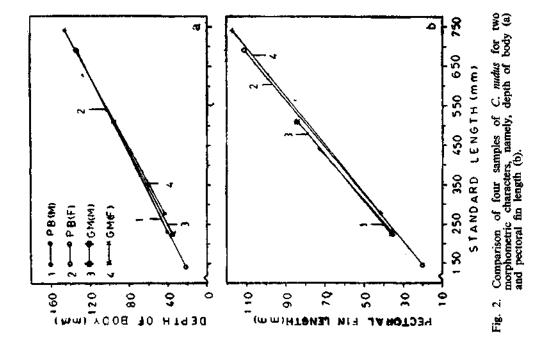
REGRESSION ANALYSIS OF MORPHOMETRIC CHARACTERS

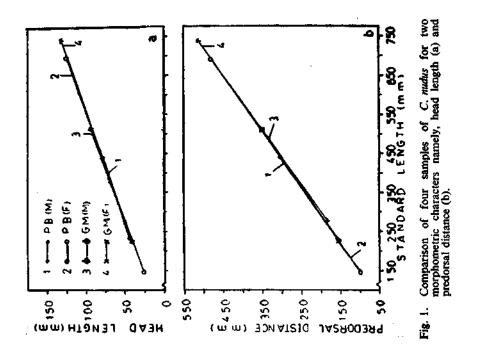
C. nudus

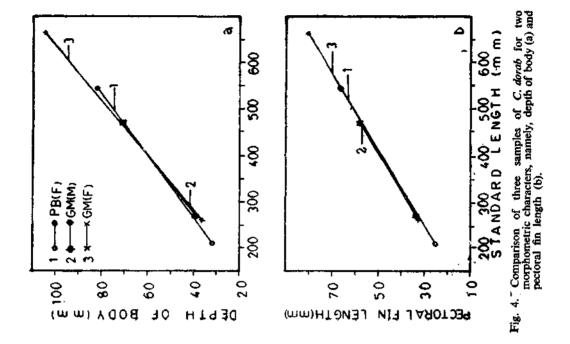
The analyses of covariance for testing the significance of the difference in the four regressions of each character are presented in Table 1 and Fig. 1, 2. The results of analyses briefly

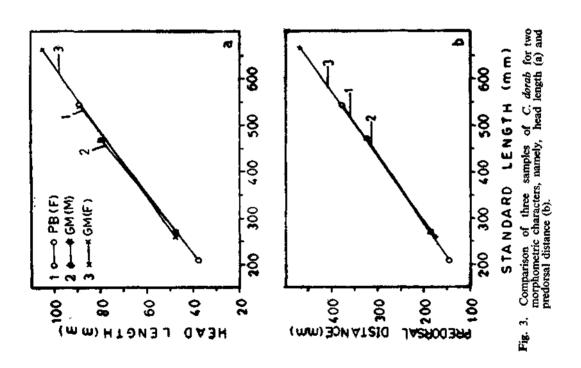
TABLE 1. Analysis of variance for comparison of regression lines fitted on data of four morphometric characters on standard length relating to males and females of C. nudus from the Palk Bay and the Gulf of Mannar

| Test for | Source of | Head length | | | | Predorsal distance | | | | |
|----------------------------|--|---------------|-----------------|-------|--------------|-------------------------|---------------------|--------|-------------|--|
| equality of | variation | df | SS | MS | F | df | SS | MS | F | |
| | Deviation from hypothesis | 3 | 18.32 | 6.11 | (NS) | 3 | 37.35 | 12.45 | (NS) | |
| Regression Coefficients | Residuals due to separate regressions | 141 | 1441.91 | 10.23 | | 141 | 2176.36 | 15.44 | | |
| | Residuals due to pooled regression (W) | 144 | 1460.23 | 10.14 | | 144 | 2213.71 | 15,37 | | |
| Elevation | Deviation from hypothesis | 3 | 109,52 | 36.51 | 3.60 (NS) | 3 | 16.75 | 5.58 | (NS) | |
| | Residuals due to common regression | 147 | 1569.75 | | | 147 | 2230,46 | | | |
| | Source of | Depth of body | | | | · - ·· · · - | Pectoral fin length | | | |
| Test for equality of | variation | df | SS | MS | F | df | SS | MS | F | |
| Regression Coefficients | Deviation from hypothesis | 3 | 91.72 | 30.57 | 2.06 | 3 | 20.61 | 6.87 | (NS | |
| | Residuals due to separate regressions | 14i | 2094 .65 | 14.86 | (NS) | 141 | 1149.02 | 8.15 | | |
| | | 144 | 2186.37 | 15.18 | | 144 | 1169.63 | 8.12 | | |
| Elevation | Deviation from hypothesis | 3 | 141.55 | 47.18 | 3.11 (NS) | 3 | 325.63 | 108.54 | 13.37 | |
| | Residuals due to common regression | 147 | 2327.92 | | | 147 | 1495.26 | | (S) | |









In the comparison of slopes the four morphometric characters examined for male and female of the Palk Bay and the Gulf of Mannar do not show significant differences. In the comparison of elevations, however, the difference in the regression lines is significant for only one character namely, pectoral fin length. Hence data relating to pectoral fin were further analysed by the same method in pairs. The two comparisons made within males and females of the two localities show no significant difference, but comparisons involving opposite sexes from the two localities show significant difference. This would indicate that the difference is related to sex and not to locality. This is clearly seen in Fig. 2 b where it may be noticed that the regression lines of this character relating to male of both the localities have a higher elevation than those of female. This further indicates that male has relatively longer pectoral fin than female. In view of the foregoing observations it may be stated that as far as these four morphometric characters are concerned, C. nudus occurring in the Palk Bay and the Gulf of Mannar could belong to the same population.

The regression equations for the four characters of C. nudus are as follows:

Head length: Y = 3.209654 + 0.174560 X;

r = 0.9906

Predorsal

distance: Y = -5.896137 + 0.701486 X;

 $r \implies 0.9992$

Depth of

body : Y = -8.486452 + 0.203812 X; r = 0.9898

Pectoral fin length

Male : Y = -2.571890 + 0.170409 X;

r = 0.9786

Female : Y = -3.090271 + 0.163335 X;

r = 0.9911

C. dorab

The analyses of covariance for testing the significance of the differences in the there regressions of each character are presented separately in Table 2 and Fig. 3, 4. Males were not available for study during the period from the Palk Bay area.

Results of the covariance analyses of the four morphometric characters show no significant difference for all the four characters in the comparison of slopes as well as elevations even at 5% level. Thus the samples drawn from the Palk Bay and the Gulf of Mannar cannot be said to be significantly different and presumably so far as these four characters are concerned. C. dorab occurring in the Palk Bay and the Gulf of Mannar belong to the same population

The regression equations for the four characters of C. dorab are as follows:

Head length: Y = 8.613964 + 0.146605 X;

r = 0.9466

Predorsal

distance : Y = -8.678841 + 0.712848 X;

r = 0.9439

Depth of

body : Y = -5.146628 + 0.163278 X;

r = 0.9615

Pectoral fin

length : Y = 1.095231 + 0.119611 X;

r = 0.9794

DISCUSSION

The two localities from which fish have been compared in the present study are contiguous and the two species of *Chirocentrus* are pelagic and shoaling fish. Observations on the daily catch trends of *Chirocentrus*, particularly of *C. nudus* around the Rameswaram Island, as well as field enquiries with the fishermen have revealed that intense fishing for the wolf herrings around the Rameswaram Island shifts very

TABLE 2. Analysis of variance for comparison of regression lines fitted on data of four morphometric characters on standard tength relating to males and females of C. dorab from the Palk Bay and the Gulf of Mannar

| Test for equality of | Source of variation | Head length | | | | Predorsal distance | | | | |
|----------------------------|---|---------------|---------|-------|--------------|---------------------|----------|--------|--------------|--|
| | | di | f SS | MS | F | df | SS | MS | F | |
| Degracies | Deviation from | 2 | 47.85 | 23.92 | 1.38 (NS) | 2 | 152.88 | 76.44 | (NS) | |
| Regression Coefficients | hypothesis Residuals due to separate | 114 | 1976.94 | 17.34 | | 114 | 47105.49 | 413.21 | | |
| | regressions Residuals due to pooled regression (W) | 116 | 2024.79 | 17.46 | | 116 | 47258.37 | 407.40 | | |
| Elevation | Deviation from hypothesis | 2 | 16.37 | 8.19 | (NS) | 2 | 24.91 | 12.46 | (NS) | |
| | Residuals due to common regression | 118 | 2041.16 | | | 118 | 47283.28 | | | |
| Test for equality of | Source of variation | Depth of body | | | | Pectoral fin length | | | | |
| | variation | ď | if SS | MS | F | df | SS | MS | F | |
| | Deviation from hypothesis | 2 | 61,80 | 30.90 | 2.22 (NS) | 2 | 14.88 | 7.44 | 1.93 (NS) | |
| Regression coefficients | Residuals due to separate regressions | 114 | 1585.69 | 13,91 | | 114 | 438.84 | 3.85 | | |
| | Residuals due to pooled regressions (W) | 116 | 1647.49 | 14.20 | | 116 | 453,72 | 3.91 | | |
| Elevation | Deviation from | 2 | 5.66 | 2.83 | (NS) | 2 | 7.24 | 3.62 | (NS) | |
| | hypothesis Residuals due to common regression | 118 | 1653.15 | | | 118 | 460.96 | | | |

frequently, almost twice or thrice in a week, from the Palk Bay to the Gulf of Mannar and vice versa. These observations indicate that fish in the two localities mix freely.

Regression analyses of the four morphometric characters of male and female also show no significant difference between samples from the Palk Bay and the Gulf of Mannar for both the species in the comparison of slopes and only for *C. nudus* in the comparison of elevations. This latter difference which is evident only for

pectoral fin length of *C. nudus* has been found to be related to sex and not to heterogenity of populations in the two localities. The absence of this difference in the case of *C. dorab* may be due to the smaller number of males that have been employed for comparison. There is, therefore, reason to believe that fish of each species of *Chirocentrus* occurring in the Palk Bay and the Gulf of Mannar around the Rameswaram Island belong to the same population.

REFERENCES

CUSHING, D. H. 1968. Fisheries Biology • A study in population dynamics. The University of Wisconsin Press, Madison, Wisconsin, pp. 200.

LUTHER, G. 1975. Studies on the biology and fishery of some marine fishes of India. Ph. D. Thesis, Andhra University, Waltair (unpublished).